

Λ			

base number

1.To build a product code in our configurator select the specify button on the base model # product page

2. To build a manual product code on this datasheet choose from the options listed below in blue font and add the suffix to the base model #

GENERAL

Series: Pi2	
Subseries: Pi2 Whiteline	
Brand: Prolicht	
Division: Architectural	
Mounting Type: Trimless	
Mounting Location: Ceiling	
Subcategory: Ambient	

Mounting Type: Trimless
Mounting Location: Ceiling
Subcategory: Ambient
PHYSICAL
Shape: Rectangle
Length (mm): 1200
Length (in): 47 ¹ / ₄
Width (mm): 300
Width (in): 11 13/16
Depth (mm): 165
Depth (in): 6 ½
Ceiling Thickness (mm): 10 / 12.5 / 15 / 25 / 30
Ceiling Thickness (in): 3/8 or 1/2 or 9/16 or 1 or 1 3/16
Min. Recessing Depth (mm): 180
Min. Recessing Depth (in): 7 1/16
Light Distribution: Direct
Weight (kg): 12.564
Weight (lbs): 27.64
Diffuser: PMMA - Opal
Fixture Material: Extruded Aluminum / Steel
Cut-out Measurements: 1235mm / 48 5/8" x 335mm / 13 3/16"

ELECTRICAL

Depth Spot Inserts

Lamp Type: LED (Zhaga Standard)

Input Wattage (W): 55	
Total Output Wattage (W): 46	
Dimming: Tri-Mode (Non-Dimming and Phase Dimming (120Vac or and 0-10V Dimming)	ıly)
Driver Included: Yes	
Driver Location: Integrated	
Driver Type: Constant Current - Universal	
Driver Class: Class 2	
Input Voltage (V): 120 - 277	

Upon Request: Unique Sizes Unique Ceiling Thickness Unique Mounting

LED


Color Temperature (°K): 3000 / 3500 / 4000
Max. Delivered Lumen (lm): 4350 / 4410 / 4500
CRI: >80 CRI
Efficiency (%): 0.651
Lamp Life (hrs): 50000
Upon Request: RGB-W Tunable White Special Color Temperature CRI90


OPTICAL

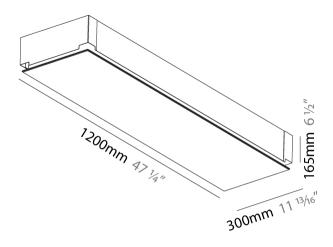
RATINGS AND CERTIFICATIONS

Constant Current (MA): 350

Certified By: Certified for North American Standards















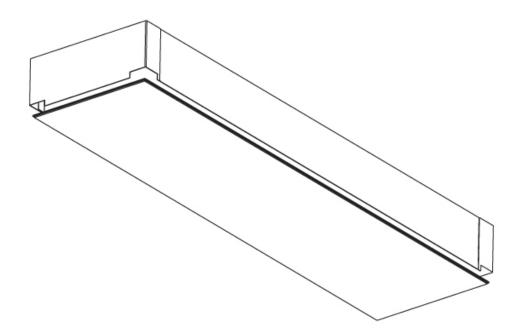




A36412-

PROJECT
TYPE

SPECIFIER
QUANTITY
DATE





PI2 WHITELINE TRIMLESS

base number

1.To build a product code in	our configurator	select the specif	y button or
the base model # product pa	ige		

2. To build a manual product code on this datasheet choose from the options listed below in blue font and add the suffix to the base model #

GENERAL

Series: Pi2	
Subseries: Pi2 Whiteline	
Brand: Prolicht	
Division: Architectural	
Mounting Type: Trimless	
Mounting Location: Ceiling	
Subsatagon: Ambient	

DIVISION. / Weinteettarat
Mounting Type: Trimless
Mounting Location: Ceiling
Subcategory: Ambient
PHYSICAL
Shape: Rectangle
Length (mm): 1200
Length (in): 47 1/4
Width (mm): 600
Width (in): 23 ⁵ / ₈
Depth (mm): 165
Depth (in): 6 ½
Ceiling Thickness (mm): 10 / 12.5 / 15 / 25 / 30
Ceiling Thickness (in): 3/8 or 1/2 or 9/16 or 1 or 1 3/16
Min. Recessing Depth (mm): 180
Min. Recessing Depth (in): 7 ½
Light Distribution: Direct
Weight (kg): 22.217
Weight (lbs): 48.88
Diffuser: PMMA - Opal
Fixture Material: Extruded Aluminum / Steel
Cut-out Measurements: 1235mm / 48 5/8" x 635mm / 25"

ELECTRICAL

Depth Spot Inserts

Lamp Type: LED (Zhaga Standard)

Input Voltage (V): 120 - 277

Constant Current (MA): 350

Input Wattage (W): 110	
Total Output Wattage (W): 92	
Dimming: Tri-Mode (Non-Dimming and Phase Dimming (120Vac only) and 0-10V Dimming)	
Driver Included: Yes	
Driver Location: Integrated	
Driver Type: Constant Current - Universal	
Driver Class: Class 2	

Upon Request: Unique Sizes Unique Ceiling Thickness Unique Mounting

LED


Color Temperature (°K): 3000 / 3500 / 4000	
Max. Delivered Lumen (lm): 8690 / 8830 / 9010	
CRI: >80 CRI	
Efficiency (%): 0.651	
Lamp Life (hrs): 50000	
Upon Request: RGB Tunable White Special Color Temperature CRI90	

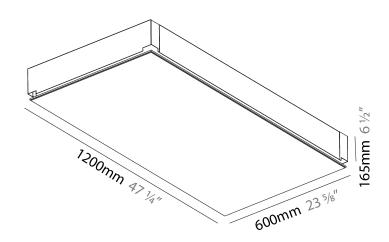
OPTICAL

RATINGS AND CERTIFICATIONS

Certified By: Certified for North American Standards IP rating: IP20

PROJECT TYPE SPECIFIER QUANTITY DATE











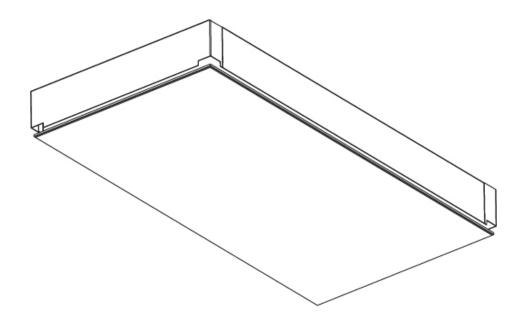






A36507-

PROJECT	
TYPE	
SPECIFIER	_
QUANTITY	_
DATE	_





PI2 WHITELINE TRIMLESS

A36814-

base number

Temperature

1.To build a product code in our configurator select the specify button on the base model # product page

2. To build a manual product code on this datasheet choose from the options listed below in blue font and add the suffix to the base model #

GENERAL

Series: Pi2 Subseries: Pi2 Whiteline Brand: Prolicht Division: Architectural Mounting Type: Trimless Mounting Location: Ceiling

Subcategory: Ambient PHYSICAL Shape: Rectangle Length (mm): 600 Length (in): 23 1/8 Width (mm): 300 Width (in): 11 13/16 Depth (mm): 165 Depth (in): 6 1/2 Ceiling Thickness (mm): 10 / 12.5 / 15 / 25 / 30 Ceiling Thickness (in): 3/8 or 1/2 or 9/16 or 1 or 1 3/16 Min. Recessing Depth (mm): 180 Min. Recessing Depth (in): 7 1/16 Light Distribution: Direct Weight (kg): 6.557 Weight (lbs): 14.53 Diffuser: PMMA - Opal Fixture Material: Extruded Aluminum / Steel Cut-out Measurements: 635mm / 25" x 335mm / 13 3/16"

ELECTRICAL

Depth Spot Inserts

Lamp Type: LED (Zhaga Standard) Input Wattage (W): 26 Total Output Wattage (W): 23 Dimming: Tri-Mode (Non-Dimming and Phase Dimming (120Vac only) and 0-10V Dimming)

Upon Request: Unique Sizes Unique Ceiling Thickness Unique Mounting

Driver Included: Yes

Driver Location: Integrated

Driver Type: Constant Current - Universal

Driver Class: Class 2

Input Voltage (V): 120 - 277

Constant Current (MA): 350

Color Temperature (°K): 3000 / 3500 / 4000

Max. Delivered Lumen (lm): 1940 / 1970 / 2010

CRI: >80 CRI

Efficiency (%): 0.651

Lamp Life (hrs): 50000


Upon Request: RGB-W Tunable White Special Color Temperature CRI90

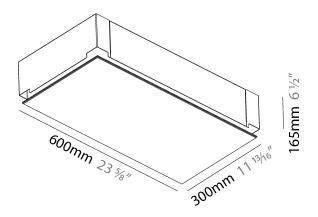
OPTICAL

RATINGS AND CERTIFICATIONS

Certified By: Certified for North American Standards

PROJECT	
TYPE	
SPECIFIER	
QUANTITY	
DATE	











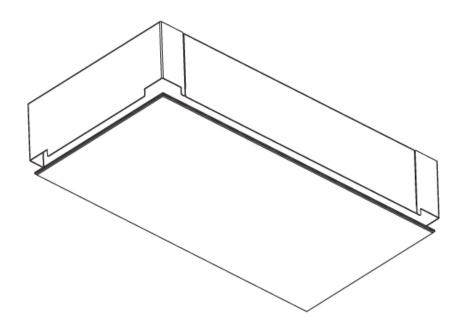






A36814-

PROJECT	
TYPE	
SPECIFIER	
QUANTITY	
DATE	





PI2 WHITELINE TRIMLESS

A37525-

base number

Temperature

1.To build a product code in our configurator select the specify button on the base model # product page

2. To build a manual product code on this datasheet choose from the options listed below in blue font and add the suffix to the base model #

GENERAL

Series: Pi2 Subseries: Pi2 Whiteline Brand: Prolicht Division: Architectural Mounting Type: Trimless Mounting Location: Ceiling

Subcategory: Ambient PHYSICAL Shape: Rectangle Length (mm): 600 Length (in): 23 1/8 Width (mm): 195 Width (in): 7 11/16 Depth (mm): 165 Depth (in): 6 1/2 Ceiling Thickness (mm): 10 / 12.5 / 15 / 25 / 30 Ceiling Thickness (in): 3/8 or 1/2 or 9/16 or 1 or 1 3/16 Min. Recessing Depth (mm): 180 Min. Recessing Depth (in): 7 1/16 Light Distribution: Direct Weight (kg): 4.2 Weight (lbs): 9.24 Diffuser: PMMA - Opal Fixture Material: Extruded Aluminum / Steel Cut-out Measurements: 635mm / 25" x 230mm / 9 1/16"

ELECTRICAL

Depth Spot Inserts

Lamp Type: LED (Zhaga Standard) Total Output Wattage (W): 19.1 Dimming: Tri-Mode (Non-Dimming and Phase Dimming (120Vac only) and 0-10V Dimming) Driver Included: Yes Driver Location: Integrated

Upon Request: Unique Sizes Unique Ceiling Thickness Unique Mounting

Driver Type: Constant Current - Universal

Driver Class: Class 2

Input Voltage (V): 120 - 277

Constant Current (MA): 500

Color Temperature (°K): 3000 / 3500 / 4000

Max. Delivered Lumen (lm): 1430 / 1538 / 1570 CRI: >80 CRI

Efficiency (%): 58.2

Lamp Life (hrs): 50000

Upon Request: RGB-W Tunable White Special Color Temperature CRI90

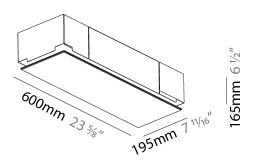
OPTICAL

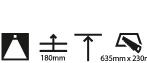
RATINGS AND CERTIFICATIONS


Certified By: Certified for North American Standards

PROJECT	
TYPE	
SPECIFIER	
QUANTITY	
DATE	







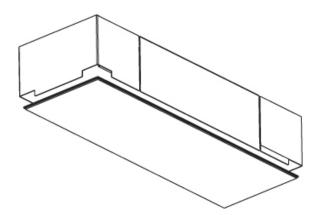






A37525-







PI2 WHITELINE TRIMLESS

A37528-

base number

Temperature

1.To build a product code in our configurator select the specify button on the base model # product page

2. To build a manual product code on this datasheet choose from the options listed below in blue font and add the suffix to the base model #

GENERAL

Series: Pi2 Subseries: Pi2 Whiteline Brand: Prolicht Division: Architectural Mounting Type: Trimless Mounting Location: Ceiling

Subcategory: Ambient PHYSICAL Shape: Rectangle Length (mm): 900 Length (in): 35 1/16 Width (mm): 195 Width (in): 7 11/16 Depth (mm): 165 Depth (in): 6 1/2 Ceiling Thickness (mm): 10 / 12.5 / 15 / 25 / 30 Ceiling Thickness (in): 3/8 or 1/2 or 9/16 or 1 or 1 3/16 Min. Recessing Depth (mm): 180 Min. Recessing Depth (in): 7 1/16 Light Distribution: Direct Weight (kg): 6.1 Weight (lbs): 13.42 Diffuser: PMMA - Opal Fixture Material: Extruded Aluminum / Steel

Depth Spot Inserts ELECTRICAL

Lamp Type: LED (Zhaga Standard) Total Output Wattage (W): 28.7 Dimming: Tri-Mode (Non-Dimming and Phase Dimming (120Vac only) and 0-10V Dimming) Driver Included: Yes Driver Location: Integrated

Cut-out Measurements: 935mm / 36 13/16" x 230mm / 9 1/16" Upon Request: Unique Sizes Unique Ceiling Thickness Unique Mounting

Driver Type: Constant Current - Universal

Driver Class: Class 2

Input Voltage (V): 120 - 277

Constant Current (MA): 500

Color Temperature (°K): 3000 / 3500 / 4000

Max. Delivered Lumen (lm): 2340 / 2518 / 2570

CRI: >80 CRI

Efficiency (%): 59.6

Lamp Life (hrs): 50000


Upon Request: RGB-W Tunable White Special Color Temperature CRI90

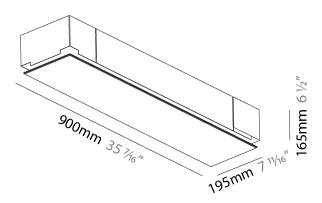
OPTICAL

RATINGS AND CERTIFICATIONS

Certified By: Certified for North American Standards

PROJECT			
ГҮРЕ			
SPECIFIER			
QUANTITY			
DATE			











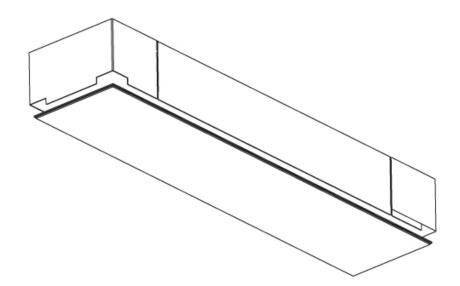






A37528-

PROJECT	
ГҮРЕ	_
SPECIFIER	_
QUANTITY	_
DATE	_





PI2 WHITELINE TRIMLESS

Λ	3	7	5	3	1	_
-			. 1	.7	_	_

base number

1.7	О	buil	d a	pro	duct	code	in	our	con	figu	ıratı	or s	elect	the	spec	ify	butte	on (on
the	e b	ase	mo	del	# pro	oduct	ра	ge											

2. To build a manual product code on this datasheet choose from the options listed below in blue font and add the suffix to the base model #

GENERAL

Series: Pi2	
Subseries: Pi2 Whiteline	
Brand: Prolicht	
Division: Architectural	
Mounting Type: Trimless	
Mounting Location: Ceiling	
Subcategory: Ambient	

Subcategory: Ambient
PHYSICAL
Shape: Rectangle
Length (mm): 1200
Length (in): 47 1/4
Width (mm): 195
Width (in): 7 11/16
Depth (mm): 165
Depth (in): 6 ½
Ceiling Thickness (mm): 10 / 12.5 / 15 / 25 / 30
Ceiling Thickness (in): 3/8 or 1/2 or 9/16 or 1 or 1 3/16
Min. Recessing Depth (mm): 180
Min. Recessing Depth (in): 7 ½
Light Distribution: Direct
Weight (kg): 7.9

Fixture Material: Extruded Aluminum / Steel Cut-out Measurements: 1235mm / 48 5/8" x 230mm / 9 1/16"

Weight (lbs): 17.38 Diffuser: PMMA - Opal

Upon Request: Unique Sizes Unique Ceiling Thickness Unique Mounting **Depth Spot Inserts**

ELECTRICAL

Lamp Type: LED (Zhaga Standard) Total Output Wattage (W): 38.3

Dimming: Tri-Mode (Non-Dimming and Phase Dimming (120Vac only) and 0-10V Dimming)

Driver Included: Yes

Driver Location: Integrated

Driver Type: Constant Current - Universal

Driver Class: Class 2

Input Voltage (V): 120 - 277

Constant Current (MA): 500

Color Temperature (°K): 3000 / 3500 / 4000

Max. Delivered Lumen (lm): 3120 / 3352 / 3420

CRI: >80 CRI

Efficiency (%): 0.606


Lamp Life (hrs): 50000

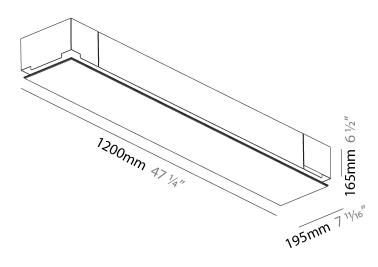
Upon Request: RGB-W Tunable White Special Color Temperature CRI90

RATINGS AND CERTIFICATIONS

Certified By: Certified for North American Standards

PROJECT			
ГҮРЕ			
SPECIFIER			
QUANTITY			
DATE			











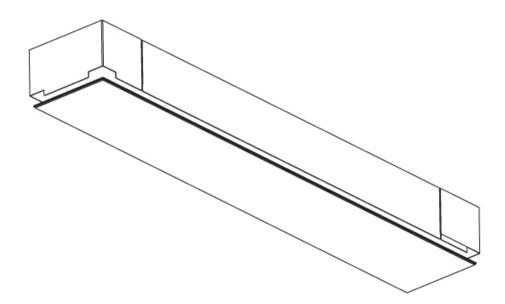






A37531-

PROJECT	
YPE	_
PECIFIER	_
QUANTITY	_
DATE	_





PI2 WHITELINE TRIMLESS

A37534-

base number

1.To build a product code in our configurator select the specify button on the base model # product page

2. To build a manual product code on this datasheet choose from the options listed below in blue font and add the suffix to the base model #

GENERAL

Series: Pi2 Subseries: Pi2 Whiteline Brand: Prolicht Division: Architectural Mounting Type: Trimless Mounting Location: Ceiling

Subcategory: Ambient PHYSICAL Shape: Rectangle Length (mm): 1500 Length (in): 59 1/16 Width (mm): 195 Width (in): 7 11/16 Depth (mm): 165 Depth (in): 6 1/2 Ceiling Thickness (mm): 10 / 12.5 / 15 / 25 / 30 Ceiling Thickness (in): 3/8 or 1/2 or 9/16 or 1 or 1 3/16 Min. Recessing Depth (mm): 180 Min. Recessing Depth (in): 7 1/16 Light Distribution: Direct Weight (kg): 9.7 Weight (lbs): 21.34 Diffuser: PMMA - Opal

Fixture Material: Extruded Aluminum / Steel

Cut-out Measurements: 1535mm / 60 7/16" x 230mm / 9 1/16"

Upon Request: Unique Sizes Unique Ceiling Thickness Unique Mounting

Depth Spot Inserts

ELECTRICAL

Lamp Type: LED (Zhaga Standard) Total Output Wattage (W): 47.8

Dimming: Tri-Mode (Non-Dimming and Phase Dimming (120Vac only)

and 0-10V Dimming)

Driver Included: Yes Driver Location: Integrated

Driver Type: Constant Current - Universal

Driver Class: Class 2

Input Voltage (V): 120 - 277

Constant Current (MA): 500

Color Temperature (°K): 3000 / 3500 / 4000

Max. Delivered Lumen (lm): 3890 / 4194 / 4280

CRI: >80 CRI

Efficiency (%): 0.611


Lamp Life (hrs): 50000


Upon Request: RGB-W Tunable White Special Color Temperature CRI90

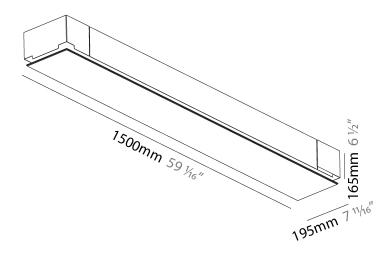
OPTICAL

RATINGS AND CERTIFICATIONS

Certified By: Certified for North American Standards















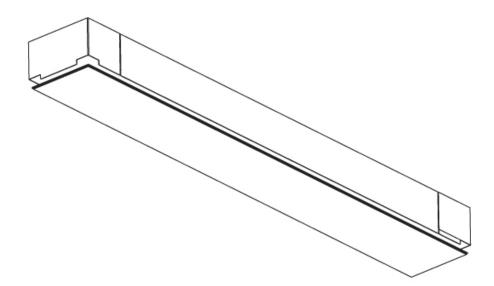




A37534-

PROJECT
TYPE

SPECIFIER
QUANTITY
DATE





PI2 WHITELINE RECESSED

A37553	-		-	-	
base number	LED	Color	Finishes	Diffuser	_
	Dimming	Temperature	(Diamond)	Ontions	

1.To build a product code in our configurator select the specify button on the base model # product page

2. To build a manual product code on this datasheet choose from the options listed below in blue font and add the suffix to the base model #

GENERAL

Series: Pi2	
Subseries: Pi2 Whiteline	
Brand: Prolicht	
Division: Architectural	
Mounting Type: Recessed	
Mounting Location: Ceiling	

Brand: Prolicnt
Division: Architectural
Mounting Type: Recessed
Mounting Location: Ceiling
PHYSICAL
Shape: Rectangle
Length (mm): 640
Length (in): 25 ³ / ₁₆
Width (mm): 235
Width (in): 9 ½
Depth (mm): 150
Depth (in): $5\frac{7}{8}$
Ceiling Thickness (mm): 10 / 12.5 / 15 / 25 / 30
Ceiling Thickness (in): 3/8 or 1/2 or 9/16 or 1 or 1 3/16
Min. Recessing Depth (mm): 160
Min. Recessing Depth (in): 6 ½
Light Distribution: Direct
Weight (kg): 4.274
Weight (lbs): 9.40
Diffuser: PMMA - Opal or Micro-Prism
Fixture Finish: SSR / BKV / CWI / CRY / HAB / LAG / UFT / ITA / RUA / RUR MIC / FTG / MYG / TWT / LOD / PLIS / FRO / FLIP / KIA / POP / RLS / SPG /

MIC / FTG / MYG / TWT / LOD / PUS / FRO / FUP / KIA / POP / BLS / SPG / MEY / GOH / GUM / CHC / COM / ABZ / JAG / OBR / MOS / ROR

Fixture Material: Aluminum

Cut-out Measurements: 625mm / 24 5/8" x 220mm / 8 11/16"

ELECTRICAL

Lamp Type: LED (Zhaga Standard)

Total Output Wattage (W): 19

Dimming: Tri-Mode (Non-Dimming and Phase Dimming (120Vac only) and 0-10V Dimming)

Driver Included: Yes

Driver Location: Integrated

Driver Type: Constant Current - Universal

Driver Class: Class 2

Input Voltage (V): 120 - 277

Constant Current (MA): 500

Lamp Life (hrs): 50000

Color Temperature (°K): 3000 / 3500 / 4000


Max. Delivered Lumen (lm): 1430 / 1539 / 1570 CRI: >80 CRI Efficiency (%): 0.516

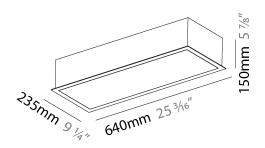
OPTICAL

RATINGS AND CERTIFICATIONS

Certified By: Certified for North American Standards

PROJECT	
TYPE	
SPECIFIER	
QUANTITY	
DATE	













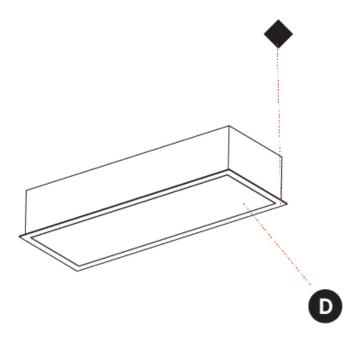




PI2 WHITELINE RECESSED

A37553-

PROJECT	
ТҮРЕ	
SPECIFIER	_
QUANTITY	
DATE	_







PI₂

PROJECT		
TYPE		
SPECIFIER		
QUANTITY		
DATE		

Fixture Finish



Digital: Not all screens are calibrated the same, and therefore, colors will appear differently betwee Physical: When texture is involved, there will be variations in color, character and tone within a pro



and between product families.



PI2

PROJECT			
TYPE			
SPECIFIER			
QUANTITY			
DATE			

LEGEND

					T
<u></u>	floor-mounted	¥	pivotable	⊛	special LED (upon request) RGB, RGBW, tunable, gold+, meat+, art+, fashion+
7	wall and ceiling: recessed and surface mounted	S	rotating	0	warm dim / natural dimming LED
\uparrow	ceiling-mounted and wall-mounted	X	illuminate tilted	0	rechargeable battery powered
\rightarrow	wall-mounted	I	color of suspension cable	THOSE THOSE	fixture with natural vivid LED (upon request)
Y	omni-directional light distribution		length of suspension cable	CRI	color rendering index
lack	direct light distribution		reflector degree selection	(°K)	color temperature
X	direct/indirect light distribution	s s	super spot	(LM)	lumen (luminous flux)
Y	indirect light distribution	*	lens	₩	efficacy (lumens per watt)
	asymmetric light distribution	8	lens pack	UGR	Unified Glare Rating (UGR) range from 5-40
X	aura light distribution	0	shine ring	*	marine grade (AISI 316 stainless steel)
R	round wall or ceiling cut-out	0	integrated shine ring with diffuser	3	walk on
\Box	square wall or ceiling cut-out	Ċ	free individual colors 01-29	②	drive on
£	the supplied jig specifies the cutout dimensions	C	individual colors: 00 (free of charge), 01-25 (extra charge)	OSC	Dark Sky Compliance
d •+D	minimum distance (meters) lamp - object	♦	luminaire part to be colored (F1)	Ġ	Americans with Disabilities Act (less than 4" off the wall located between 27"-84" from floor)
\pm	recessed depth		luminaire part to be colored (F2)		lamp protected against explosion
<u></u>	ceiling thickness in mm		luminaire part to be colored (F3)		blown glass using traditional methods by master glass blower
1	ceiling thickness selection		luminaire part to be colored (F4)	♦ ®	acoustic material
	dimmable DP (phase), DV (0-10V), DD (dali), DS (step-dim)		luminaire part to be colored (F5)		protection class I, protection insulation
Civaco	included or excluded LED driver/transformer/ control gear	•	color of 3-circuit adaptor		protection class II, protection insulation
8	separately switchable	\odot	indirect diffuser	. @	ETL Certified to UL and CSA Standards
9	sensor	0	direct diffuser	c (U) us	UL Certified to UL and CSA Standards
	remote control	0	ball-proof (upon request)	(II)	CSA Certified to UL and CSA Standards
9	available upon request	9	accessory	\mathbf{Z}	Certified for North American Standards

IP RATING

IP20	protected against ingress of solid bodies greater than 12.5mm (finger)
IP33	protected against ingress of solid bodies greater than 2.5mm protected against sprays of water up to 60 degrees from the vertical (rain)
IP40	protected against ingress of solid bodies greater than 1mm (wire) no protection against the ingress of moisture
IP43	protected against ingress of solid bodies greater than 1mm (wire) protected against sprays of water up to 60 degrees from the vertical (rain)
IP44	protected against ingress of solid bodies greater than 1mm (wire) protected against water splashed from all directions
IP54	protected against limited ingress of dust (wet rooms/covered outdoor areas) protected against water splashed from all directions
IP65	protected against ingress of dust protected against jets of water
IP66	protected against ingress of dust protected against powerful jets of water or heavy seas
IP67	protected against ingress of dust protected against immersion of water between 15cm - 1m for 30 minutes
IP68	protected against ingress of dust protected against immersion of water under pressure for long periods

IK RATING

above the surface)

IK02	above the surface)
IK03	protected against 0.35 joules impact (equivalent to 0.25kg mass dropped from 140mm above the surface)
IK04	protected against 0.5 joules impact (equivalent to 0.25kg mass dropped from 200mm above the surface) $$
IK05	protected against 0.7 joules impact (equivalent to 0.25kg mass dropped from 280mm above the surface)
IK06	protected against 1 joules impact (equivalent to 0.25kg mass dropped from 400mm above the surface)
IK07	protected against 2 joules impact (equivalent to 0.5kg mass dropped from 400mm above the surface) $$
IK08	protected against 5 joules impact (equivalent to 1.7kg mass dropped from 300mm above the surface) $$
IK09	protected against 10 joules impact (equivalent to 5.0kg mass dropped from 200mm above the surface)

protected against 20 joules impact (equivalent to 5.0kg mass dropped from 400mm above the surface)

protected against 0.14 joules impact (equivalent to 0.25kg mass dropped from 56mm

protected against 0.2 joules impact (equivalent to 0.25kg mass dropped from 80mm